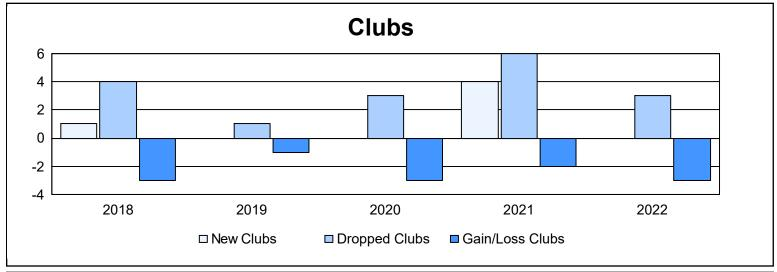
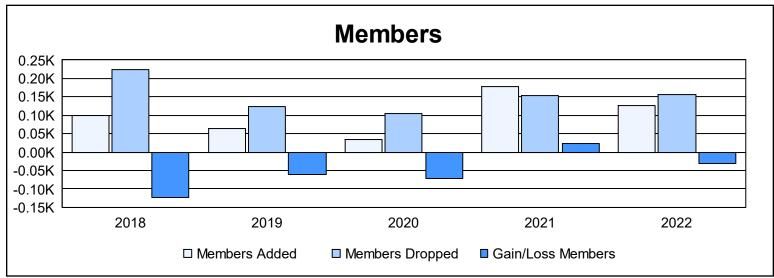
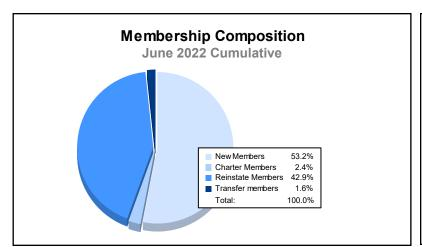
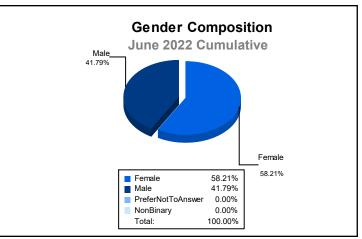
District F 3 As of June 2022 Cumulative

Year	New Clubs	Dropped Clubs	Gain/ Loss Clubs	New Members	Charter Members	Reinstate Members	Transfer Members	Total Member Added	Total Members Dropped	Gain/ Loss Members
2017-2018	1	4	-3	53	29	17	1	100	224	-124
2018-2019	0	1	-1	48	0	17	0	65	125	-60
2019-2020	0	3	-3	25	0	8	0	33	104	-71
2020-2021	4	6	-2	56	87	29	5	177	154	23
2021-2022	0	3	-3	67	3	54	2	126	157	-31
Average	1	3	-2	50	24	25	2	100	153	-53









MBR0065 Page 2 of 2 6/8/2023 7:56:42AM